



Online Course Registration Instructions

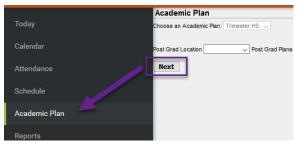
Step 1: Getting Started

- Log onto Campus Student available at https://www.district196.org/community/families.
 Username = Student ID number
 Password = School network password
- Click Log In



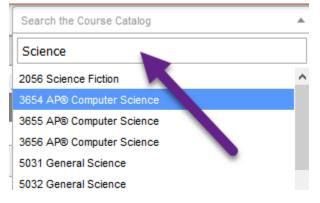
Step 2: Academic Plan Tab

Click on the Academic Plan tab and then Next.



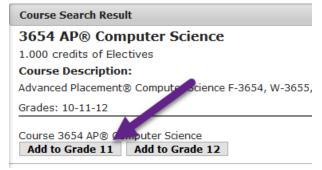
Step 3: Searching for Courses

- Click on Search the Course Catalog.
- Search for a course by course number (full number) or by course name (you may enter part of a name if unsure of the full name).
- Click on the course for more information.

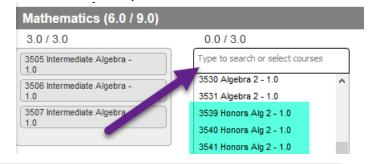


Step 4: Selecting Your Courses

- Add the course from the Course Catalog search.
- The course will be added to the Academic Plan.




 Click on Type to search or select courses to add the course directly on Academic Plan.



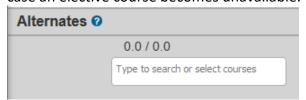
Step 5: Dropping a Course

 To remove a planned course, click on the X next to the course number.



Step 6: Selecting Alternative Courses

 You may select alternate elective courses to guide your counselor in substituting classes in case an elective course becomes unavailable.





Online Course Registration Instructions and Tip Sheet (002).docx

Updated: 2/2/2020

Created: 10/17/2019

Page: 1 of 1



Online Course Registration Tip Sheet

If you need help selecting appropriate courses, talk to your current teachers first. Contact elective department/program leaders and teachers for questions on electives. In addition, Counselors will be available in the Commons during p5/lunch February 4^{th} – February 11^{th} .

Start by marking your selections on the paper registration card. Once registration card is complete, transfer your selections to the online Academic Plan in Infinite Campus (using instructions on the other side of this page).

There are two ways to search for courses:

- Course Catalog search (in the ribbon along the top) will search all courses and bring up full course description, grade level(s), prerequisites, etc. Course can be added right from this screen.
- 2 You can also search right in the **Academic Plan** in each category. Only courses in that category will show up, with no additional information.

NOTE: You can search by course name or number in both areas.

If you cannot find a course in the Academic Plan, use the catalog search at the top. Some courses are in specific categories and will not show up if you are searching in the wrong area.

Example: Courses that fulfil the **Art graduation requirement** only show up in Arts (not electives). These include:

Marketing C
MultiMedia A/B/C/D
Advanced MultiMedia A/B/C/D
Interier Design A
Fashion Design Trends
Acting

Band (all levels)
Choir (all levels)
Dance Tech (all levels)
Intro to 2D Art
Intro to 3D Art
Drawing

Painting
Photography
Digital Art/Graphic Design
Ceramics
Sculpture
AP Portfolio Art

If a course is **grey-ed out** in the search list, it is not available to you. This could be due to prerequisite requirements, grade level restrictions, etc. You will not be able to request this course. If your situation calls for an exception to these rules, please see your counselor.

If a course shows up in **red** in your Academic Plan, it is not available to you. While it may be in your list of courses, if it is red, it will NOT be saved and will NOT be included in your course requests. Delete it and choose another course.

Credit totals along the top and in each category are based on a full four-year plan. Credit minimums will not be met until senior year when the academic plan is complete. Alerts are for awareness only. If you are registering for senior year, these alerts will help you determine if you have met the graduation requirements. See your counselor with questions or concerns.

Remember to get **signatures/initials** for courses that require permission from a teacher (indicated by a P on the registration card. Registrations will not be considered complete without signatures/initials.

Online registration is due by Wednesday, February 12th.



District 196 Online Course Registration Instructions and Tip Sheet (002).docx Technology Support Updated: 2/2/2020

Created: 10/17/2019

Page: 2 of 2